

MATERIAL HANDLING TECHNOLOGY SINCE 1946

## SGAE OMNI-D R 20/2





20 tons capacity



**Omnidirectional steering** 



**Battery powered** 



4,5 km autonomy



Command by remote controller



All wheels driven



Touch LCD diagnostic screen



Loading deck 4000 x 2200 mm



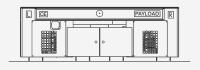
Suitable for concrete and asphalt floor

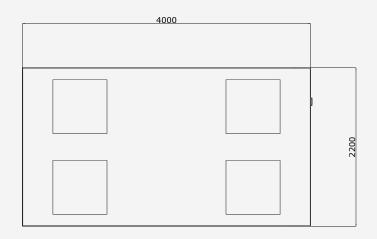


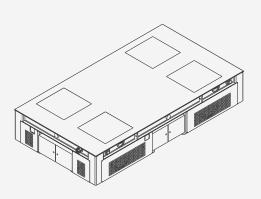
Liftable loading deck (as option)

## SGAE OMNI-D R 20/2









## **TECHNICAL DATA**

**WORKING LOAD LIMIT** 20 t distributed

LOADING DECK LENGTH 4000 mm

**LOADING DECK WIDTH** 2200 mm

**LOADING DECK HEIGHT** 750 mm

WHEELS NUMBER 8 (all driven)

KIND OF WHEELS Solid rubber - suitable for concrete and asphalt levelled floor

**CONTROL** Radio controller

**LIFTING DECK** As option - lifting stroke 150 mm

**CLIMBING ABILITY** 3%

SPEED Up to 25 m/min with full load

**BATTERY** Lead-acid (lithium as option)

BATTERY AUTONOMY 4,5 km approx (on flat floor, 50% with full load and 50% without load)

