

MATERIAL HANDLING TECHNOLOGY SINCE 1946

SGAE OMNI-D R 35/2





35 tons capacity



Omnidirectional steering



Battery powered



4,5 km autonomy



Command by remote controller



All wheels driven



Touch LCD diagnostic screen



Loading deck 4500 x 2500 mm

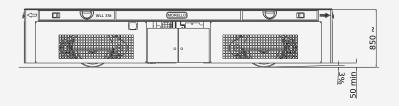


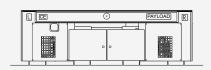
Suitable for concrete and asphalt floor

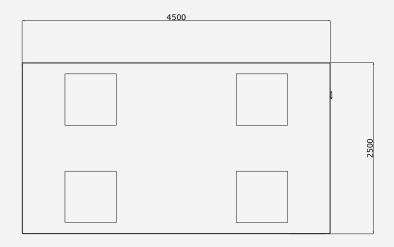


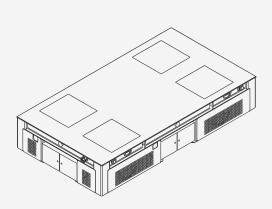
Liftable loading deck (as option)

SGAE OMNI-D R 35/2









TECHNICAL DATA

WORKING LOAD LIMIT 35 t distributed

LOADING DECK LENGTH 4500 mm

LOADING DECK WIDTH 2500 mm

WHEELS NUMBER 8 (all driven)

KIND OF WHEELS Solid rubber - suitable for concrete and asphalt levelled floor

850 mm

CONTROL Radio controller

LIFTING DECK As option - lifting stroke 150 mm

CLIMBING ABILITY 3%

LOADING DECK HEIGHT

SPEED Up to 25 m/min with full load

BATTERY Lead-acid (lithium as option)

BATTERY AUTONOMY 4,5 km approx (on flat floor, 50% with full load and 50% without load)

